

Get in Line I Remote Drop-Ins in Archivum (Walk-=bg'UfY'B ck 'Î 8 fcd-Insi')

Instead of scheduling appointments, students can "get in line" for a meeting via phone or online/video with a few quick steps: NOTE: You can only be in ONE advising line at a time!

- 1) Sign-in to Archivum with your NetID and password (just like scheduling an appointment!).
- 2) On the Homepage, select Student Portal Appointment Scheduling.

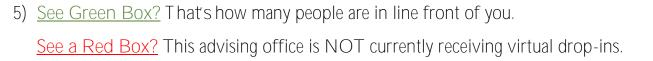


3) Select "Getin Line"



4) Select Phone or Microsoft Teams (for an online video chat). Enter a phone number and choose the advising area you'd like to meet with. (You cannot request to see a specific advisor at this time.)





6) Enter an appointment reason and then add more information to tell an advisor what you need (it's required!). 7`]\(\vec{W}_1\); Yh']b'@]bY\'\) Once you're in line, keep m